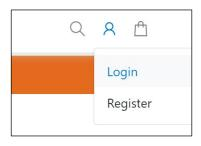
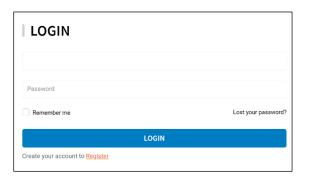
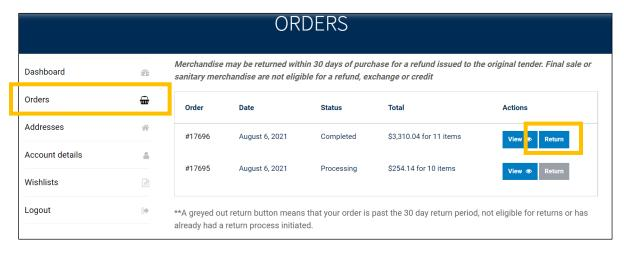
1. Click on the account Icon and select the Login option. Login using your email and password. It is the same email and password created when you placed your order.





Please note, due to privacy laws, we do not keep records of your password. If you forgot your password, please click on "Lost your password?".

2. Select Orders on the left side to view previous purchases and then click on Return.

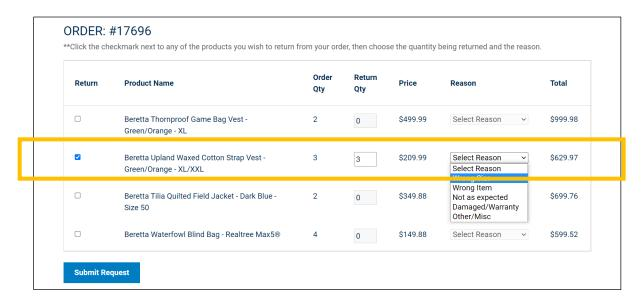


The return button is greyed out if your order has passed our 30-day <u>return policy</u>. Note, once you make a return, you cannot go back and return additional items from the same order. If there is no RETURN button, it means your order is still processing. Once completed, the button will appear. Please contact <u>shop@stoegercanada.ca</u> for additional help.

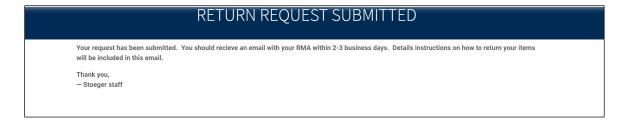
3. Please read the notice and exit the screen when finished.



4. Select the item you are returning, enter the quantity and select the reason for returning the item. If you have additional information or comments, pleas enter them in the comment field.



5. After your return is completed, submit your request and a confirmation email will be sent.



6. We will contact you within 1-3 business days with your Return Authorization Number. Write the RA number on your shipping box or on a piece of paper placed inside the box.